COMMISSION On the **Arts** ARIZONA



















TABLE OF CONTENTS

- 1 Arts Commissioners
- 1 Arts Commission Staff
- 2 To the Honorable Doug Ducey
- 3 Governing Commission
- 3 Long-Term Vision

ARIZONA'S ARTS SECTOR

- 4 Arts and Cultural Production Satellite Account
- 5 Arts & Economic Prosperity 5

SERVICES

- 6 Agency Overview
- 6 Information and Referral
- 6 Research
- 7 Convening

PROGRAMS

- 8 AZ Creative Communities
- 9 AZ Poetry Out Loud
- 10 AZ Creative Aging
- 12 AZ ArtWorker

GRANTMAKING

- 16 Community Investment Grants
- 16 Festival Grants
- 17 Arts Learning Collaboration Grants
- 17 Lifelong Arts Engagement Grants
- 18 Research & Development Grants
- 18 Professional Development Grants
- 19 Strengthening Schools Through Arts Partnerships

FISCAL YEAR 2018 Grants

- 20 How are grants awarded?
- 20 Where Does the Money Come From?
- 21 Fiscal Year 2018 Grant Review Panels
- 22 Fiscal Year 2018 Grantees
- 30 Geographic Funding Distribution
- 33 Summary of Federal Grants
- 34 State of Arizona Financial Reports
- 36 Funding Summary, 1967 2018
- 38 Photo Credits

ARTS COMMISSIONERS

Mark Feldman, Chair, Phoenix

Dr. Pamela Hall, Vice Chair, Phoenix

Farhana Shifa Ahmed, Chandler

Ruben Alvarez, Phoenix

Benjamin Baer, Phoenix

Lisa Barnes, Mesa

Tim Bee, Tucson

Carol Crockett, Phoenix

Patricia "Pat" Kaufman, Scottsdale

Joanne Keene, Flagstaff

Chelsea Lett, Phoenix

Tamalyn E. Lewis, Scottsdale

Ruth Soberanes

Danny Sharaby, Phoenix

ARTS COMMISSION STAFF

Jaime Dempsey, Executive Director

Alex Nelson, Deputy Director

Bethanne Abramovich, Digital Operations Manager

Brad DeBiase, Operations and Special Initiatives Coordinator*

Anastasia Freyermuth, Arts Learning and Grants Coordinator

Kim McCreary, Fiscal Office Manager

Gabriela Muñoz, Artist Programs Manager

Kristen Pierce, Organizational Grants and Services Manager

Elisa Radcliffe, Arts Learning Manager

Steve Wilcox, Communications Director

Stacey Wong, Public Relations Coordinator

* Position funded in part by grants from the Flinn Foundation and Virginia G. Piper Charitable Trust to support ongoing work related to the Arizona Cultural Data Project.



Mark Feldman

Chief Executive Officer for Miller Russell Associates

Chair of the Arizona Commission on the Arts

TO THE HONORABLE DOUG DUCEY GOVERNOR OF THE STATE OF ARIZONA

Dear Governor Ducey:

I am pleased to submit to you and the citizens of Arizona the summary report of the Arizona Commission on the Arts for Fiscal Year 2018. This report fulfills the requirements of the act that established the agency (A.R.S. § 41-984).

Though under-capitalized, Arizona's nonprofit arts sector continues to grow in strength, diversity, and influence. With the ingenuity, determination, and self-reliance that has long distinguished the people of Arizona, these bold artists and arts leaders continue to venture into new markets and explore new avenues to connect with and serve their communities. In accordance with its mission to imagine an Arizona where everyone can participate in and experience the arts, the Arizona Commission on the Arts endeavored throughout the year to catalyze such activity, helping the sector to harness its boundless energy and creative imagination in service of Arizona's residents.

Additionally, the agency continues to lead by example, providing a model of innovation, market responsiveness, and cross-sector collaboration. Nowhere is this better exemplified than in our AZ Creative Communities Institute.

Launched in Fiscal Year 2018 in partnership with Arizona State University's Herberger Institute for Design and the Arts (ASU HIDA), with guidance from Southwest Folklife Alliance, a nonprofit affiliate of the University of Arizona, the AZ Creative Communities Institute (AZ CCI) offered small teams, made up of diverse members of nine Arizona communities, a unique opportunity to explore the many ways creativity can be put to work for positive community impact. AZ CCI teams are members of an active learning network, with opportunities to learn from and with local and national experts, as well as peers from other Arizona cities/towns and neighborhoods. In addition to intensive training sessions and personalized mentorship, each team received up to \$22,500 in cash grants, artist services, and support to participate in the program.

In Tucson's historic Barrio Anita neighborhood, local artists, educators, and city officials worked with residents to document and tell their history through performance and multimedia installations. The Yuma team developed an ambitious city-wide community mural program. In Flagstaff, a team which includes Coconino County's Chief Probation Officer and the CEO of a victim support organization, is exploring how arts programs can help combat recidivism.

These are just three examples of the creative and community-centered work the Arts Commission was able to support through AZ CCI and AZ CCI is just one of the ways the agency is working to unleash the power of the arts in realizing Arizona's brightest future.

In Fiscal Year 2019, the governing board and staff of the Arizona Commission on the Arts are building upon the successes of 2018, fostering the continued growth and stabilization of the sector, contributing to the vitality and potential of Arizona's communities, and expanding access to quality arts experiences throughout the state.

Yours Respectfully,



GOVERNING COMMISSION

The Commission consists of a governing board of fifteen members, including one chairperson and one vice chairperson, appointed by the Governor of Arizona. Commission members serve terms of three years and are chosen for their demonstrated ability, good judgment and experience in arts-related fields. In addition, they are selected to ensure the geographic and ethnic representation of all areas of the state. Commission members attend quarterly Commission meetings, serve as chairs for selection panels, award grants, and formulate policy consistent with the enabling legislation.



Mark Feldman Chair

Dr. Pam Hall Vice Chair





Farhana Shifa Ahmed



Ruben Alvarez



Ben Baer



Lisa Barnes



Tim Bee



Carol Crockett



Patricia "Pat" Kaufman



Joanne Keene



Tamalyn Lewis



Chelsea Lett



Danny Sharabe



Ruth Soberanes

LONG-TERM VISION

Arizonans have indicated that a successful statewide arts industry features the following attributes:

1

Arizonans have access to vibrant, quality arts and cultural activities regardless of where they live and have opportunities to participate in the arts as practitioners, professionals, patrons, donors and volunteers.

2

Residents have opportunities to make healthy livable wages working in myriad facets of the arts in Arizona communities.

Their contributions are valued and respected.

Students have access to quality, robust arts education opportunities in Arizona schools. In-school arts opportunities are enhanced by meaningful opportunities in out-of-school and community settings.

4

Arts and cultural programs and organizations are considered societal cornerstones and employed as partners in the revitalization and sustainability of streets, neighborhoods and communities.

5

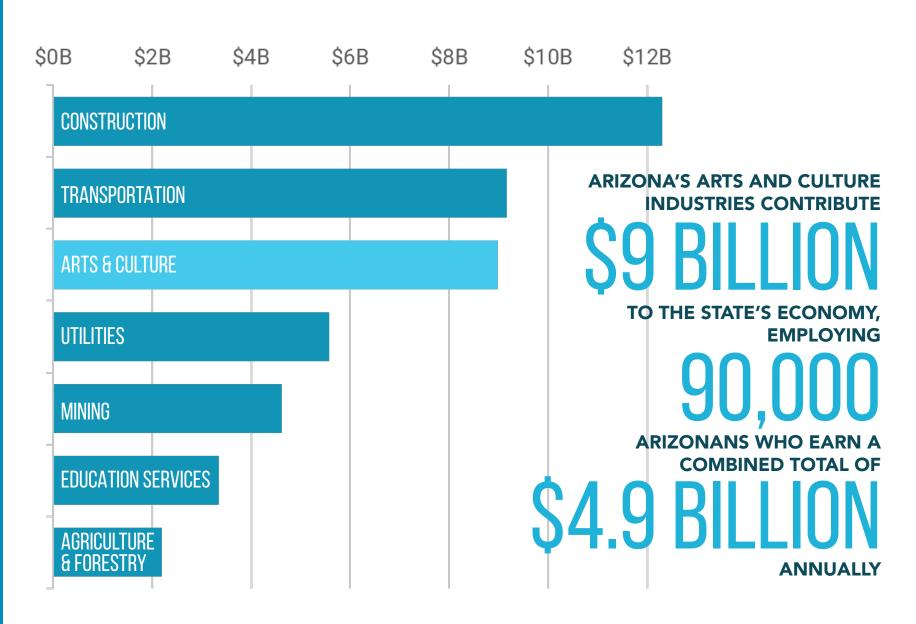
In recognition of the arts industry's role in economic viability, profitability and enhanced quality of life, Arizona's for-profit businesses invest in the arts as partners, supporters and champions.

The Arts Commission considers these five points to be a long-term vision for a sustainable arts industry.

ARTS AND CULTURAL PRODUCTION SATELLITE ACCOUNT

Produced by the U.S. Bureau of Economic Analysis and the National Endowment for the Arts, the Arts and Cultural Production Satellite Account (ACP-SA) tracks the annual economic impact of arts and cultural production, both commercial and nonprofit, nationally and at the state level.

Read the full report at https://www.arts.gov/artistic-fields/research-analysis/arts-data-profiles/arts-data-profile-16



ARTS-RELATED
RETAIL TRADE CONTRIBUTES

\$1.6 BILLION

TO ARIZONA'S ECONOMY

ADJUSTED FOR THE STATE'S ECONOMIC FOOTPRINT, THAT'S

= 88% HIGHER

THAN THE NATIONAL INDEX.

ARTS & ECONOMIC PROSPERITY 5

Arts & Economic Prosperity 5 is Americans for the Arts' fifth study of the nonprofit arts and culture industry's impact on the economy. It documents the economic contributions of the arts in 341 diverse communities and regions across the country, including 4 Arizona communities.

Read the full report at https://www.americansforthearts.org/arts-economic-prosperity-5

FOR EVERY \$1 LOCALS SPEND ON ARTS & CULTURE ACTIVITY IN...UNITED STATESTOURISTS WILL SPEND\$2.03PHOENIXTOURISTS WILL SPEND\$2.58FLAGSTAFFTOURISTS WILL SPEND\$2.95

TOTAL ECONOMIC IMPACT								
	FTE EQUIVALENT JOBS	RESIDENT HOUSEHOLD INCOME GENERATED	LOCAL GOVERNMENT REVENUE GENERATED	STATE GOVERNMENT REVENUE GENERATED				
FLAGSTAFF	3,035	\$67,683,000	\$4,665,000	\$4,439,000				
MESA	1,024	\$24,996,000	\$1,371,000	\$1,723,000				
WEST VALLEY	758	\$18,005,000	\$1,087,000	\$1,503,000				
PHOENIX	12,815	\$285,526,000	\$19,544,000	\$24,950,000				

AGENCY OVERVIEW

One of 56 state and jurisdictional arts agencies across the United States, the Arizona Commission on the Arts is a 52-year-old agency of the State of Arizona and a leading force in the creative and professional development of Arizona's arts sector. Through robust programs, research initiatives, and strategic grantmaking, the Arts Commission catalyzes arts-based partnerships that strengthen Arizona communities through the arts.

INFORMATION AND REFERRAL

As a central hub for Arizona's arts and culture community, the Arts Commission is well-positioned to relay information, make referrals and otherwise facilitate sector-wide communication and the establishment of new partnerships.

Staffed with experts in organizational structure and development, community building through the arts, arts education, arts funding models and various arts disciplines, the Arts Commission acts as a knowledge base for the state's artists, arts organizations and educators. Constituents are encouraged to speak with staff about potential projects, discuss organizational or career development issues, ways in which they would like to connect to others in their communities or art forms, or to facilitate staff and board discussions.

The Arts Commission publishes three electronic newsletters each month delivering the latest news, information, opportunities, and resources to nearly 8,000 subscribers.

Additionally, the Arts Commission maintains an extensive and frequently updated website (www.azarts.gov) where constituents can access a wealth of valuable information from anywhere in the state at any time.

RESEARCH

The Arts Commission maintains a wide array of research data and analysis on the arts, arts education and arts funding trends. The Arts Commission provides these resources to constituents through azarts.gov and print publications, as well as to other service organizations and public agencies. The Arts Commission also tracks research and statistics on a broad range of areas, from cultural tourism to economic impact studies of the arts to the influence of arts education on student achievement.



CONVENING

In its role as a convener, the Arizona Commission on the Arts creates opportunities for the state's artists, arts administrators, educators and arts supporters to gather, network, learn from each other and share resources. Fiscal Year 2018 convenings included the following:

- Arts commission staff members toured the state, offering grantwriting workshops and information sessions in communities from Yuma to Flagstaff.
- Partnering with ArtAbilityAZ (formerly VSA AZ), the Arts Commission convened a two-day training intensive on audio description technologies and accessibility practices for performing arts presenters.
- Coordinated with the third year of the agency's AZ Creative Aging initiative, the Arts Commission offered introductory workshops featuring national experts as well as local teaching artists who participated in the first AZ Creative Aging Teaching Artist Institute.
- During the Winter of 2018, the Arts Commission's arts learning department joined arts
 education experts from the Arizona Department of Education on a community listening tour.
 Communities visited included Casa Grande, Coolidge, Flagstaff, Globe-Miami, Mesa, Peoria,
 Phoenix, Prescott, Scottsdale, South Tucson, Tucson, and Yuma.
- In Spring 2018, the Arts Commission partnered with Tucson dance artist Yvonne Montoya and a diverse collection of artists, artist services organizations, and community arts organizations to co-present "Dance in the Desert" a first of its kind gathering of Latinx dance makers.
- In May, the Arts Commission hosted a presentation on Creative Youth Development by Ashley Hare, a Phoenix-based arts administrator and a Creative Youth Development National Blueprint Action Committee Member.

Arts Commission staff members also serve on panels, provide technical assistance, and present at convenings around the state such as the Governor's Conference on Tourism, Arizona Department of Education, the Arizona-Mexico Commission and more.

Finally, the agency regularly represents the arts in policy discussions including economic development, cultural tourism, education, community development, public art and transportation design.

THE ARTS COMMISSION PRESENTED 152 CONVENINGS OR CO-PRESENTED 152 IN FY2018







AZ CREATIVE COMMUNITIES

Piloted in FY2018 in partnership with ASU Herberger Institute for Design and the Arts, with guidance from Southwest Folklife Alliance, the AZ Creative Communities Institute (AZ CCI) offered small teams, made up of diverse members of nine Arizona communities, a unique opportunity to explore the many ways creativity can be put to work for positive community impact.

In addition to intensive training, network building, and ongoing consultation, selected teams saw \$15,000 - \$25,000 invested in their communities.

In its first year, AZ CCI took place over 12 months, and included:

Learning Sessions: Four 2-day AZ CCI gatherings in the Phoenix area, designed to provide each team with knowledge, skills, and tools to select and collaborate with artists, and implement creative community listening and engagement strategies.

Embedded Artist Residency: A 5-month residency taking place in selected communities. The focus and format of each artist residency was meant to be collaboratively-designed with artists and community members.

Targeted Trainings: 1 to 2-day site visits in AZ CCI team communities, as well as interactive web-based training and mentorship calls. Teams identified areas for customized training and learning to aid in goal implementation.

Dedicated Funding: Supporting participation, travel, administration of community programs, and artist fees.



AZ Creative Communities Institute is a program of the Arizona Commission on the Arts and ASU Herberger Institute for Design and the Arts, with guidance from Southwest Folklife Alliance

















AZ POETRY OUT LOUD

Poetry Out Loud seeks to foster the next generation of literary readers by capitalizing on the latest trends in poetry-recitation and performance. The program builds on the resurgence of poetry as an oral art form, as seen in the slam poetry movement and the immense popularity of rap music among youth. Poetry Out Loud invites the dynamic aspects of slam poetry, spoken word and theater into the English class. Through Poetry Out Loud, students can master public speaking skills, build self-confidence and learn about their literary heritage.

"Poetry Out Loud, over the years, has not only offered me someone else's shoes to walk a mile in, but every size and style imaginable."

Sophie Weinzinger, 2018 Arizona Poetry Out Loud State Champion

The National Endowment for the Arts and the Poetry Foundation partner with State Arts Agencies to bring the Poetry Out Loud (POL) program to all 56 states and US territories. In Arizona, Poetry Out Loud is administered by the Arizona Commission on the Arts in collaboration with University of Arizona Poetry Center and Phonetic Spit.

Each year nearly 10,000 Arizona high school students compete in Poetry Out Loud for a chance to represent Arizona at the national finals and a \$20,000 college scholarship.

9,25 1 ARIZONA HIGH SCHOOL STUDENTS COMPETED IN AZ POETRY OUT LOUD IN FY2018.

AZ CREATIVE AGING

AZ Creative Aging is an ambitious and comprehensive initiative of the Arizona Commission on the Arts that built a creative aging infrastructure to enhance quality of life for older Arizonans. Over the course of three years, **funded by a grant from Virginia G. Piper Charitable Trust**, AZ Creative Aging provide training to teaching artists, arts organization, and aging/healthcare service providers, supported the development of high-quality arts programs for older adults, and imbedded creative aging knowledge and best practices in the community.

In FY2018, the final year of the initiative, the Arts Commission focused their efforts in three areas:

AZ CREATIVE AGING TEACHING ARTIST INSTITUTE

The Arts Commission administered **the second year of the Teaching Artist Institute**. As in the first year, ten Arizonans, from cities and towns across the state and representing a variety of artistic disciplines, were selected to participate in the Institute. Over the course of nine months, cohort members learned with master teaching artists, received one-on-one guidance from a mentor, and engaged in applied learning through guided, on-site teaching opportunities.

ORGANIZATION CAPACITY BUILDING GRANTS AND SUPPORT

Building on work done in FY2017, the Arts Commission offered a special grant opportunity to arts organizations that participated in the **AZ Creative Aging Generation(s) Lab**.

Five of the eleven arts organizations that made up the Generation(s) Lab cohort applied for and received a **\$5,000 grant** in FY2018 to further develop and deepen the creative aging work they started the previous year.

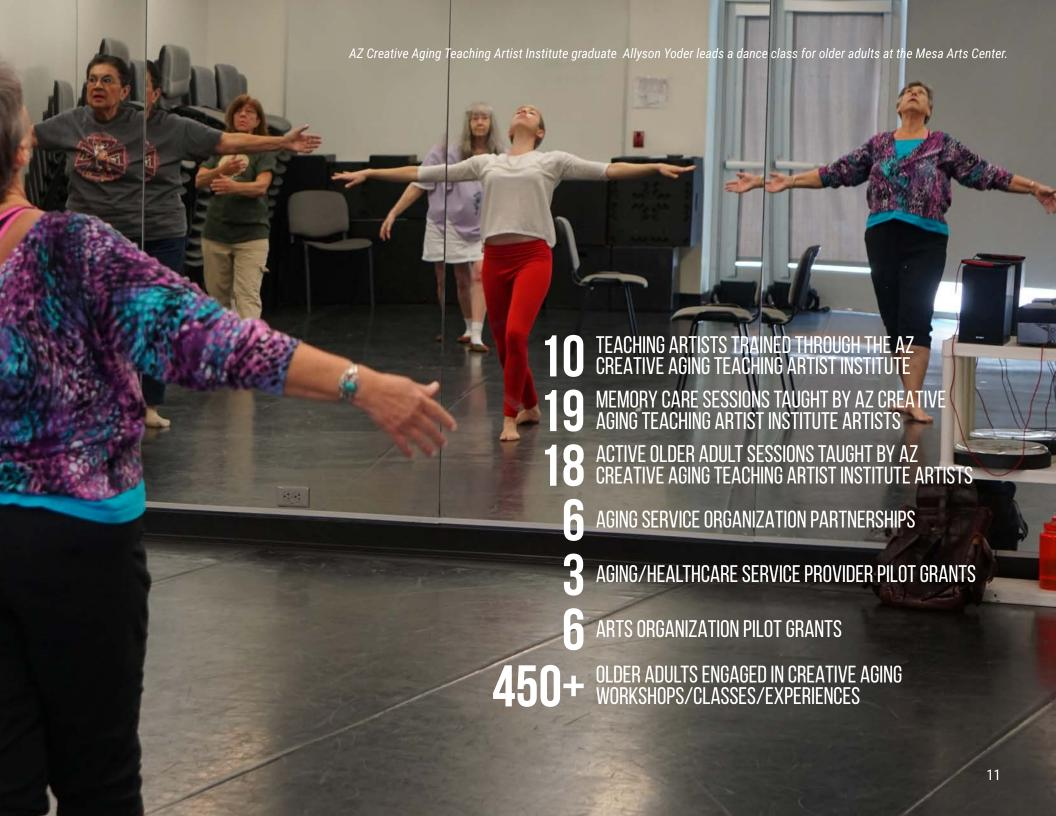
AGING/HEALTHCARE SERVICE ORGANIZATIONS PILOT PROGRAM

Meanwhile, the Aging/Healthcare Service Organizations Pilot Program focused on a small cohort of aging and healthcare service providers who participated in a multi-month, individualized learning and program development process designed to equip them with the tools and knowledge to facilitate quality arts programming for the older adults in their care, to provide consultation to assess existing programming and new possibilities, and to help with the development, implementation and funding of one substantial new creative aging program or initiative.



AZ Creative Aging is funded by a grant from Virginia G. Piper Charitable Trust.





AZ ARTWORKER

FY2018 also marked the third year of the AZ ArtWorker initiative, an artist-to-artist professional development program which facilitates dialogue and knowledge-sharing between Arizona artists, their national and international artist peers, and residents of Arizona communities.

With the generous support of the Emily Hall Tremaine Foundation, the Arts Commission offers AZ ArtWorker programs in **Douglas, Phoenix, Sells, and Tucson**.

AZ ArtWorker's success relies on generative collaboration with a diverse slate of partners. By connecting Arizona artists and arts administrators with national partners, the Arts Commission leverages previously-disconnected opportunities and resources for greater collective benefit. Currently, the AZ ArtWorker program benefits from 40 established partnerships, 6 of those at the national level.

FY2018 programs included:

- Community-based theatre workshop with Tucson playwright Milta Ortiz. (Phoenix) Presented in partnership with ASU Performance in the Borderlands, CALA Alliance, Palabras Bookstore, and Cultural Coalition, Inc.
- Performing artists professional development consultation sessions with New York theatre artist Jorge Merced. (Douglas, Phoenix, & Tucson) Presented in partnership with Pregones Theater.
- Six-part **creative writing workshop series** with Phoenix writer Ofelia Montelongo. (Phoenix) Presented in partnership with Palabras Bookstore.
- Cross-community movement workshop series and binational dance performance with visiting artist
 Ana Maria Alvarez. (Douglas, Phoenix, & Tucson) Presented in partnership with ASU Performance in the
 Borderlands, Bibi Danceur Academy, Border Arts Corridor, Luis Angeles Academy of Dance, Rising Youth
 Theatre, and Safos Dance Theatre, and in cooperation with City of Douglas, City of Agua Prieta, and US
 Customs and Border Protection.
- Community mural workshop with professional muralist Sentrock. (Douglas) Presented in partnership with Border Arts Corridor and Cochise College.
- Four-day convening of Latinx dance artists and arts administrators conceived and organized by Tucson artist Yvonne Montoya in partnership with Safos Dance Theatre, ASU Projecting All Voices, Liz Lerman, LLC, and Phoenix Hostel & Cultural Center.



AZ ArtWorker is funded by a grant from the Emily Hall Tremaine Foundation.





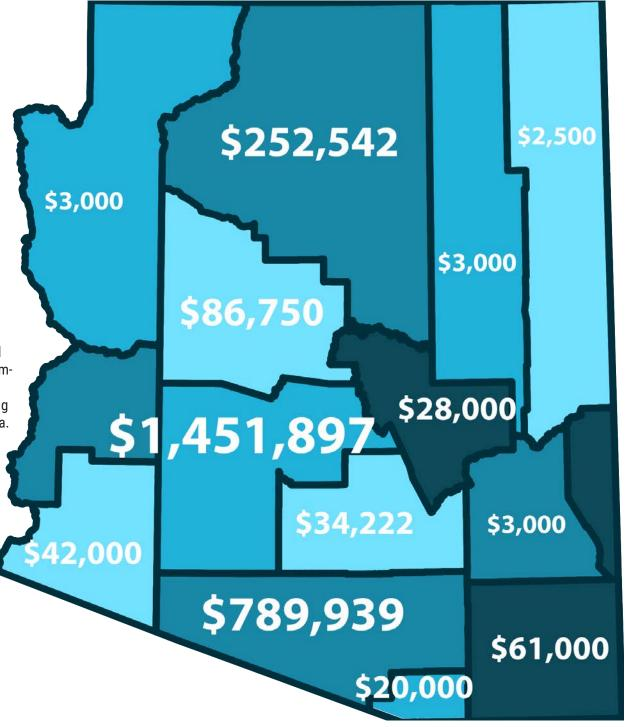






350 GRANTS
TOTALING
\$2,788,532
WERE AWARDED
THROUGHOUT THE STATE

Awarding grants to arts organizations and schools is at the center of the Arizona Commission on the Arts' service. In this effort grant applicants are our partners, providing direct arts experiences throughout Arizona. The Arts Commission provides a variety of funding opportunities that enable schools, nonprofit organizations, and community groups to carry out projects and maintain ongoing, high quality public arts programming.





FY2018 GRANTEES REPORTED

9 MILLION

UNIQUE ENGAGEMENTS WITH FUNDED PROGRAMING, INCLUDING

262,432

UNIQUE YOUTH ENGAGEMENTS

ATTENDANCE AT ARTS COMMISSION-SPONSORED FESTIVALS TOTALED 328,351



COMMUNITY INVESTMENT GRANTS

Through Community Investment Grants the Arts Commission provides general operating support to nonprofit arts organizations that demonstrate exceptional public value, a strong commitment to community engagement, and proper stewardship of public funds. This support allows organizations of all sizes to develop and present high-quality and efficacious programs for the public. This support is also available for local arts agencies and tribal museums.

FESTIVAL GRANTS

Festival Grants assist local arts agencies, tribal cultural organizations, government departments or agencies, university/college departments, and other nonprofit cultural and social service organizations in their efforts to provide quality arts programming through festival activities.















ARTS LEARNING COLLABORATION GRANTS

Arts Learning Collaboration Grants connect practicing artists in all disciplines with schools, after-school programs, and other preK-12 education settings. These programs reinforce the value of the arts as an essential part of basic education, support the implementation of the Arizona Arts Standards and provide students and teachers opportunities to explore the arts and participate in hands-on creative experiences with artists.

LIFELONG ARTS ENGAGEMENT GRANTS

Lifelong Arts Engagement Grants support a wide range of projects taking place in community settings. These projects can include, but are not limited to, experiences that link the arts to youth development outcomes, use creative expression to improve quality of life for older adults (Creative Aging), and/or provide sequential hands on learning in, through, or about the arts for learners of any age.







RESEARCH & DEVELOPMENT GRANTS

The highly-competitive Research and Development Grant program promotes the advancement of artistic research, aids in the development of artistic work and recognizes the contributions artists make to Arizona's communities and sense of cultural identity.

PROFESSIONAL DEVELOPMENT GRANTS

Artists, administrators, and educators can also apply for Professional Development Grants to attend conferences, participate in residency programs, and pursue learning opportunities that further professional and artistic skills.

















STRENGTHENING SCHOOLS THROUGH ARTS PARTNERSHIPS

Between 2014 and 2017, the Arizona Commission on the Arts developed and piloted the Strengthening Schools Through Arts Partnerships program in Arizona "D" and "F" label schools. Findings from the first two years of funded partnerships confirmed that across school type, grade level and arts discipline, arts programs connected to a school's school improvement plan or capacity building efforts had a significant impact on academic achievement, student engagement, and student self-efficacy.

Following the successes of the inaugural cohort, two schools were awarded funding in SSTAP's second funding cycle, spanning the 2015-2016 and 2016-2017 school years. One partnership focused on 4th-8th grade classrooms while the other focused on Structured English Immersion (SEI) classrooms. Led by experienced teaching artists, both programs provided extensive training and professional development for classroom teachers.

In addition to providing personalized professional development and training, teaching artists co-taught with teachers and observed solo classroom sessions, providing constructive feedback throughout. Teachers noted changes to their own teaching practice and the resulting positive impact in their classrooms.

Teachers further reported that students were participating and contributing more to classroom lessons. Students made the techniques their own, incorporating them independently and requested that the techniques be carried into other class activities.

In FY2018 another two pilot programs were funded and based on the success of these partnerships, the program has been expanded to accept applications from any Arizona Title I school.



Read "Strengthening Schools Through Arts Partnership, Evaluation Summary: 2016 & 2017" at wwww.azarts.gov/ resources/agency-publications







HOW ARE GRANTS AWARDED?

All grants and awards from the Arts Commission are made in accordance with Title VI of the Civil Rights Act of 1964, Section 504 of the Rehabilitation Act of 1973, American Disabilities Act, the Age Discrimination Act of 1975 and Title IX of the Education Amendments of 1972.

Grants are awarded through a process that begins with the organization or individual applying for support. Eligible applications are evaluated through a panel review process. These panels include community leaders, local businesspeople, artists, arts administrators and educators from diverse geographic, artistic and cultural/ethnic communities of Arizona. Arts Commission staff members do not participate as review panelists.

Panelists review applications in a given category, generously giving of their time and expertise, and provide recommendations for funding to the Arts Commission. Individual Governor-appointed Commissioners chair the panel meetings and as a body, carefully consider the recommendations of the panelists in order to authorize the final grant awards. Grant recipients document and certify the use of the funds before payment is made and must provide appropriate documentation in a final report on the project or funding-period activities after completion.

WHERE DOES THE MONEY COME FROM?

The Arizona Commission on the Arts received and disbursed funds from three sources in Fiscal Year 2018:

Federal funds, provided through Congressional appropriations to the National Endowment for the Arts (NEA) and awarded to the Arts Commission as a State Partnership Grant following a competitive national panel review.

The **Arizona Arts Trust Fund**, derived from a portion of annual business filing fees for for-profit corporations, collected and managed by the Arizona Corporation Commission. Receipts from this fund are used as the required match to the Arts Commission's NEA State Partnership Grant.

The Arts Fund, a state-held local account into which interest from the private Art-**Share Endowment** (held by the Arizona Community Foundation) is deposited. The Arts Fund also holds designated foundation grants and corporate sponsorships awarded to the Arts Commission, as well as receipts from event registration fees.

In FY2018, A one-time \$1.5 million allocation derived from interest accrued on the State Rainy Day Fund was included in the state's budget.



Grant review panels include community leaders, local businesspeople, artists, arts administrators and educators from diverse geographic, artistic and cultural/ethnic communities of Arizona.

FEDERAL

STATE

NATIONAL ENDOWMENT FOR THE ARTS

Competitively-awarded annual federal grant.

- \$821,600 in FY18
- \$830,800 in FY19 (projected)

ARIZONA ARTS TRUST FUND

Portion of Arizona Corporation Commission annual business filing fees.

- \$1,321,785 in FY18
- \$870,000 in FY19 (projected)



One-time \$1.5 million allocation derived from interest accrued on the State Rainy Day Fund.

\$1,500,000 in FY18

ARTSHARE PRIVATE ENDOWMENT

Annual interest accrued on \$1.7 million endowment held by Arizona Community Foundation.

- \$74.700 in FY18
- \$73,500 in FY19 (projected)

FISCAL YEAR 2018 GRANT REVIEW PANELS

Grant review panels include community leaders, local businesspeople, artists, arts administrators and educators from diverse geographic, artistic and cultural/ethnic communities of Arizona. Panelists review applications in a given category and provide recommendations for funding to the Arts Commission. Individual Governor-appointed Commissioners chair the panel meetings and as a body, carefully consider the recommendations of the panelists in order to authorize the final grant awards.

ARTIST RESEARCH & DEVELOPMENT GRANTS

Marcus Monenerkit , Phoenix Efrain Robles, Phoenix Lauren Strohacker, Phoenix Jessica Valiente , Phoenix Kathleen Velo, Tucson Nicole Walker, Flagstaff

PROFESSIONAL DEVELOPMENT GRANTS

Anastasia Freyermuth, Phoenix Raji Ganesan, Phoenix Gabriela Muñoz, Phoenix Brad DeBiase, Phoenix Kristen Pierce, Phoenix

FESTIVAL GRANTS, LEVEL A

Susan deJong, Surprise Drew Purcell, Flagstaff Elaine Kessler, Gilbert Alex Jimenez, Tucson Mitchell Barr, Phoenix Will Hightower, Glendale

FESTIVAL GRANTS, LEVEL B

Trace Ward, Flagstaff Lane Santa Cruz, Tucson Margaret Lieu, Surprise Norman Miller, Phoenix Sheila Saxberg, Marana Michael Chang, Phoenix

COMMUNITY INVESTMENT GRANTS, LEVEL I

Megan Anderson, Tucson
Tanishia Bailey, Phoenix
Thomas Barr, Tempe
Lindsay Benacka, Yuma
Marisa Butler, Tempe
Patrick Camuñez, Queen Creek
Sean William Dupont, Tucson
Mara Gerst, Cave Creek
Carrie Gustavson, Bisbee
Hope Hooper, Prescott Valley
Rex B. Ijams, Chino Valley
Leah Marche, Phoenix
Toby Olvera, Flagstaff
Amber Starr, Litchfield Park
Denise Uyehara, Tucson

COMMUNITY INVESTMENT GRANTS, LEVEL II

Michael Martinez, Tucson Gretchen A. Boyer, Chandler Erika Moore, Tempe Jake Friedman, Phoenix Angela Palmer, Phoenix

COMMUNITY INVESTMENT GRANTS, LEVEL III, PANEL A

Michael Fenlason, Tucson Elizabeth Marion Henley, Thatcher Eric Holowacz, Sedona Pam Kirby, Paradise Valley David Martinez, Phoenix

COMMUNITY INVESTMENT GRANTS, LEVEL III, PANEL B

Laura Wilde, Phoenix Natalia Gabrielsen , Tucson Richard Lane, Flagstaff Robert Raygoza, Phoenix Patricia Evans, Kingman

COMMUNITY INVESTMENT GRANTS, LEVEL IV-VI

Andrea Teutli, Phoenix
D. Lynn McRainey, Scottsdale
Tom Carpenter, Flagstaff
Jack Schwimmer, Phoenix
Eva Karene Romero, Tucson

ARTS LEARNING COLLABORATION GRANTS

Dustin Loehr, Tempe L'iesl Hill, Tempe Tracy Braatz, Flagstaff

LIFELONG ARTS ENGAGEMENT GRANTS

Ann Morton, Phoenix Carly Bates, Phoenix Will Cordeiro, Flagstaff

STRENGTHENING SCHOOLS THROUGH ARTS PARTNERSHIPS

Teresa Flores, Phoenix Kendall Crabbe, Tucson Carrie Giovannone-Jordan, Tempe

FISCAL YEAR 2018 GRANTEES

The following pages list each individual grant made to organizations and individuals in Fiscal Year 2018. Organized alphabetically by county and then by municipality within that county, this section lists each grantee, the title of the project or grant type, and the sources of funds for the grant.

COUNTY/City/Grantee	FEDERAL	ATF	OTHER	TOTAL	COUNTY/City/Grantee	FEDERAL	ATF	OTHER	TOTAL
APACHE COUNTY					Carrie Gaydos	0	0	750	750
Teec Nos Pos					Caryn Bopp	0	0	546	546
NavajoYES	0	2,500	0	2,500	Children's Chorale of Flagstaff	0	2000	0	2000
APACHE TOTAL	0	2,500	0	2,500	Coconino County Superintendent				
COCHISE COUNTY					of Schools	0	2500	0	2500
Bisbee					Deborah Napple	0	0	750	750
Bisbee Community Chorus	0	3000	0	3000	Dry Creek Arts Fellowship	0	5000	0	5000
Central School Project	0	7500	0	7500	Erin Stalcup	0	0	5000	5000
The Bisbee Radio Project, Incor-					Eva Marshall Magnet Elementary				
porated	0	10000	0	10000	School	0	2500	0	2500
Douglas					Flagstaff Arts Council	0	28000	0	28000
AZ Creative Communities, Team:					Flagstaff Community Band	0	2000	0	2000
Douglas	0	22500	0	22500	Flagstaff Dance Festival	0	2000	0	2000
McNeal					Flagstaff Friends of Traditional			_	
Laurie McKenna	0	4978	0	4978	Music	0	7500	0	7500
Pearce					Flagstaff Master Chorale, Inc.	0	5000	0	5000
Ash Creek Elementary	0	1500	0	1500	Flagstaff Symphony Association	0	22000	0	22000
Willcox					Grand Canyon Guitar Society	0	2000	0	2000
Kelly Van Shaar	0	750	0	750	Heritage Square Trust	0	2000	0	2000
Willcox Historic Theater Preser-					Laurel Combs	0	750	0	750
vation	0	10000	0	10000	Lawrence Lenhart	0	5000	1000	6000
COCHISE TOTAL	0	60,228	0	60,228	Museum of Northern Arizona	0	47000	0	47000
COCONINO COUNTY					Northern Arizona University				
Flagstaff					English Department	0	2500	0	2500
Artists' Coalition of Flagstaff	0	5000	0	5000	Orchestra Northern Arizona	0	4500	0	4500
AZ Creative Communities, Team:					Tasha Griffith	0	750	0	750
Flagstaff	0	22500	0	22500	The PEAK School	0	2500	0	2500
Canyon Movement Company	0	7500	0	7500	The Shadows Foundation	0	2500	0	2500
Capoeira Amizade Flagstaff	0	4500	0	4500	Theatrikos Theatre Company	0	5000	0	5000
22									

COUNTY/City/Grantee	FEDERAL	ATF	OTHER	TOTAL
Tiny Punches	0	2000	0	2000
Victim Witness Services for				
Coconino County	0	2000	0	2000
William Ambrose	0	5000	0	5000
Willow Bend Environmental Edu-				
cation Center	0	2000	0	2000
Grand Canyon Village				
Grand Canyon Music Festival	0	5000	0	5000
Page				
Page High School	0	2500	0	2500
Sedona				
Eric Holowacz	0	0	750	750
Sedona Arts Center	0	28000	0	28000
Tuba City				
Greyhills Academy High School	0	2500	0	2500
Williams				
Williams Elementary Middle				
School	0	2500	0	2500
COCONINO TOTAL	0	244,000	8,796	252,796
GILA COUNTY				
Globe				
AZ Creative Communities, Team:	_		_	
Globe	0	22500	0	22500
Payson				
Town of Payson	0	3000	0	3000
San Carlos				
San Carlos Secondary School	0	2500	0	2500
GILA TOTAL	0	28,000	0	28,000
GRAHAM COUNTY				
Gold Canyon and Safford				
Gila Valley Arts Council	0	3000	0	3000
GRAHAM TOTAL	0	3,000	0	3,000

COUNTY/City/Grantee	FEDERAL	ATF	OTHER	TOTAL
MARICOPA COUNTY				
Anthem				
Musical Theatre of Anthem	0	7500	0	7500
Cave Creek				
Sonoran Arts League, Inc.	0	12000	0	12000
Chandler				
Abigail Kimball	0	0	750	750
Blueprint High School	0	2000	0	2000
Chandler Children's Choir	0	7500	0	7500
Chandler Cultural Foundation	0	22000	0	22000
Chandler Symphony Orchestra	0	3000	0	3000
Ernesto Abeytia	0	750	0	750
Fine Arts Association of Arizona	0	3000	0	3000
María Isabel Alvarez	0	750	0	750
María Isabel Álvarez	0	0	5000	5000
Mesa Encore Theatre	0	5000	0	5000
Monika Beauvais	0	750	0	750
Montessori Day School - Lake-				
shore	0	1500	0	1500
T. Dale Hancock Elementary	0	2500	0	2500
Terri Rettig	0	0	749	749
El Mirage				
City of El Mirage	0	3000	0	3000
Gilbert				
Ballet Etudes Youth Ballet of		40000		10000
Mesa	0	18000	0	18000
Colleen Porter	0	0	750	750
Lisa Blasi	0	0	638.84	638.84
Marieke Davis	0	0	5000	5000
Glendale		7.5	-	750
Alika Kumar	0	750	0	750

COUNTY/City/Grantee	FEDERAL	ATF	OTHER	TOTAL	COUNTY/City/Grantee	FEDERAL	ATF	OTHER	TOTAL
Kelly Lydick	0	0	750	750	Phoenix				
Shauna Morales	0	750	0	750	ACCLAIM Academy	0	2500	0	2500
Spotlight Youth Theatre	0	7500	0	7500	Act One	0	18000	0	18000
Goodyear					Aguilar Elementary School	0	16635.5	0	16635.5
Catitude Gallery & Studio, A Com-					Angelina Ramirez	0	0	5000	5000
munity Arts Organization	0	3000	0	3000	Arab American Festival	0	3000	0	3000
DrLoni Wattsjohnson	0	0	691.97	691.97	Arizona Art Alliance	0	3000	0	3000
Litchfield Park					Arizona Artists Guild	0	0	5000	5000
West Valley Youth Orchestra	0	3000	0	3000	Arizona Asian American Associ-				
Mesa					ation	0	3000	0	3000
Cultural Coalition, Inc.	0	3000	0	3000	Arizona Dance Education Organi-				
Desert Sounds Performing Arts,					zation (AzDEO)	0	3000	0	3000
Inc.	0	7500	0	7500	Arizona Foundation for the Hand-	_		_	
Desiree Dancer	0	750	0	750	icapped	0	2500	0	2500
East Valley Children's Theatre	0	5000	0	5000	Arizona Jewish Historical Society	0	12000	0	12000
Haley Honeman	0	0	750	750	Arizona Masterworks Chorale	0	2000	0	2000
Heidi Wright	0	750	0	750	Arizona Matsuri	0	3000	0	3000
i.d.e.a. Museum Board of Direc-					Arizona Opera	0	40000	0	40000
tors, Inc.	0	25000	0	25000	Artlink, Inc.	0	3000	0	3000
Jolee-Jaffa Music Foundation,					AZ Creative Communities, Team:				
Inc.	0	2000	0	2000	Eastlake Phoenix	0	22500	0	22500
Laurelann Porter	0	0	750	750	AZ Creative Communities, Team:	•	00500		00500
Lisa Chow	0	0	750	750	South Phoenix	0	22500	0	22500
Mesa Arts Center	0	47000	0	47000	Ballet Arizona	0	40000	0	40000
Metropolitan Youth Symphony,					Black Theatre Troupe	0	12000	0	12000
Inc.	0	7500	0	7500	Carl Hayden Community High	0	0500	0	0500
Sonoran Desert Chorale, Inc	0	5000	0	5000	School	0	2500	0	2500
Symphony of the Southwest	0	3000	0	3000	Center Dance Ensemble	0	7500	0	7500
The U-Turn Foundation	0	2500	0	2500	Cesar Chavez High School	0	2500	0	2500
Peoria					Chicanos Por La Causa	0	2500	0	2500
Theater Works	0	22000	0	22000	Children's Museum of Phoenix	0	40000	0	40000

COUNTY/City/Grantee	FEDERAL	ATF	OTHER	TOTAL	COUNTY/City/Grantee	FEDERAL	ATF	OTHER	TOTAL
Christine Cassano	0	0	5000	5000	Metro Tech High School	0	2500	0	2500
Convergence Ballet Company	0	3000	0	3000	Movement Source, Inc.	0	3000	0	3000
Create Academy	0	10450	0	10450	Musica Nova	0	5000	0	5000
Detour Company Theatre	0	10000	0	10000	Musical Instrument Museum				
Edison Elementary School	0	2500	0	2500	(MIM)	0	25000	0	25000
Elizabeth Bayer	0	0	750	750	North Valley Symphony Orchestra	0	5000	0	5000
Empower College Prep High					Phoenix Art Museum	0	47000	0	47000
School	0	2500	0	2500	Phoenix Blues Society	0	3000	0	3000
Free Arts for Abused Children of					Phoenix Boys Choir	0	12000	0	12000
Arizona	0	28000	0	28000	Phoenix Center for the Arts	0	22000	0	22000
Genesis Academy	0	2500	0	2500	Phoenix Chamber Music Society	0	12000	0	12000
Grand Canyon Men's Chorale	0	5000	0	5000	Phoenix Children's Chorus	0	22000	0	22000
Great Arizona Puppet Theater	0	12000	0	12000	Phoenix Chorale	0	22000	0	22000
Heard Museum	0	47000	0	47000	Phoenix Conservatory of Music	0	12000	0	12000
Herberger Theater	0	22000	0	22000	Phoenix Film Foundation	0	7500	0	7500
Heritage Square Foundation	0	12000	0	12000	Phoenix Institute of Contempo-				
Hope High School	0	2500	0	2500	rary Art	0	5000	0	5000
Isaac School District No. 5	0	2500	0	2500	Phoenix Office of Arts and				
iTheatre Collaborative	0	4500	0	4500	Culture	40000	0	0	40000
Japanese Friendship Garden of					Phoenix Symphony Association	0	40000	0	40000
Phoenix	0	3000	0	3000	Phoenix Theatre, Inc.	0	40000	0	40000
Jazz in Arizona	0	18000	0	18000	Phoenix Women's Chorus	0	5000	0	5000
Jewish Family and Children's					ProMusica Arizona Chorale &				
Service	0	2500	0	2500	Orchestra	0	5000	0	5000
Joshua Hill	0	0	750	750	Rigoberto Flores	0	0	750	750
Julie Peters	0	750	0	694	Rising Youth Theatre	0	4500	0	4500
Kevin Kozacek	0	750	0	750	Rosie's House: A Music Academy			_	
Keystone Montessori Charter	_		_		for Children	0	18000	0	18000
School	0	1500	0	1500	Space 55 Theater Ensemble	0	2000	0	2000
Leanne Slater	0	528	0	528	Suzanne Whitaker	0	0	750	750
Marlene Strang	0	571	0	571	SySTEM Phoenix School	0	2500	0	2500
Melanie Channon	0	0	5000	5000	The Latina Dance Project Inc	0	2000	0	2000

COUNTY/City/Grantee	FEDERAL	ATF	OTHER	TOTAL	COUNTY/City/Grantee	FEDERAL	ATF	OTHER	TOTAL
The Orpheus Male Chorus of					Tempe				
Phoenix, Inc.	0	7500	0	7500	[nue]BOX	0	4500	0	4500
Valley Youth Theatre	0	22000	0	22000	Arizona Aloha Festivals Inc.	0	3000	0	3000
Xico, Inc.	0	18000	0	18000	Ashley Czajkowski	0	0	750	750
Young Arts Arizona Ltd.	0	7500	0	7500	Autism Academy for Education				
Young Sounds of Arizona	0	2000	0	2000	and Development	0	2500	0	2500
Youth Development Institute	0	2500	0	2500	AZ Board of Regents on behalf of				
Suzanne Whitaker (b)	0	0	5000	5000	Arizona State University	0	2500	0	2500
Queen Creek					AZ Creative Communities, Team:	•	00500		00500
Queen Creek Performing Arts					Tempe	0	22500	0	22500
Center	0	12000	0	12000	Brian Morales	0	0	740	740
Scottsdale					Center for Jewish Studies, Arizo-	0	2500	0	2500
Arizona Musicfest	0	22000	0	22000	na State University		47000		47000
Desert Foothills Theater	0	12000	0	12000	Childsplay	0		0	
Greater Phoenix Jewish Film					City of Tempe Arts & Culture	0	28000	0	28000
Festival	0	3000	0	3000	CONDER/dance	0	3000	0 750	3000
India Association	0	3000	0	3000	Danielle Wood	0	0	750	750 750
Navigator Supporters, Inc.	0	2500	0	2500	Jordan Klitzke	0	0	750	750
Phoenix Youth Symphony	0	5000	0	5000	Kimberly Lyle	0	0	750	750
Saguaro High School	0	2500	0	2500	Samantha Aasen	0	0	750	750
Scottsdale Cultural Council	0	25000	0	25000	Sharon Suzuki-Martinez	0	0	750	750
Scottsdale Cultural Council					Shelby Stringer	0	749	0	749
(D.B.A. Scottsdale Arts)	0	0	5000	5000	Stray Cat Theatre	0	5000	0	5000
Scottsdale International Film	0	F000	0	F000	Tempe High School	0	2500	0	2500
Festival, Inc.	0	5000	0	5000	The Bridge Initiative: Women in	•	0000	•	0000
Scottsdale Philharmonic	0	3000	0	3000	Theatre	0	2000	0	2000
Sun Lakes					Wickenburg				
Sun Lakes Community Theatre, Inc.	0	5000	0	5000	Del E. Webb Center for the Per- forming Arts	0	22000	0	22000
Surprise					Maricopa County Historical				
Benevilla	0	1500	0	1500	Society	0	22000	0	22000
West Valley Arts Council	0	12000	0	12000	Stephanie Fornoff	0	750	0	750
•					MARICOPA TOTAL	40,000	1,360,433	54,820	1,455,197

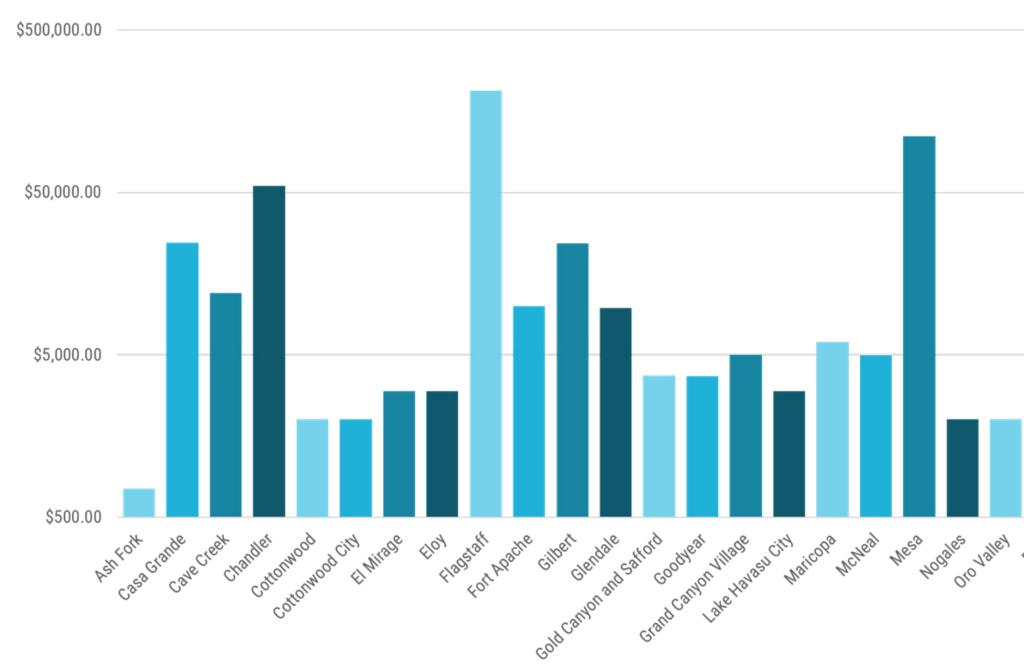
COUNTY/City/Grantee	FEDERAL	ATF	OTHER	TOTAL	COUNTY/City/Grantee	FEDERAL	ATF	OTHER	TOTAL
MOHAVE COUNTY					Arizona Repertory Singers	0	3000	0	3000
Lake Havasu City					Arizona Theatre Company	0	47000	0	47000
Lake Havasu Regional Orchestra	0	3000	0	3000	Arts for All, Inc.	0	12000	0	12000
MOHAVE TOTAL	. 0	3,000	0	3,000	Arts Foundation for Tucson and	U	12000	U	12000
NAVAJO COUNTY					Southern Arizona	0	20000	0	20000
Fort Apache					Arts Integration Solutions	0	7500	0	7500
Nohwike' Bágowa Museum	0	10000	0	10000	Autumn Eckman	0	750	0	750
Show Low					AZ Creative Communities, Team:				
Show Low Junior High	0	2500	0	2500	Barrio Anita, Tucson	0	22500	0	22500
White Mountain Symphony					Ballet Tucson	0	20000	0	20000
Orchestra	0	2000	0	2000	Borderlands Theater	0	10000	0	10000
NAVAJO TOTAL	. 0	14,500	0	14,500	Borton Magnet School	0	2000	0	2000
PIMA COUNTY					Capoeira Institute Southwest	0	4500	0	4500
Green Valley					Casa Libre en la Solana	0	3000	0	3000
Community Performing Arts					Cavett Elementary	0	2500	0	2500
Center Foundation, Inc.	0	7500	0	7500	Challenger Middle School	0	2500	0	2500
Continental Elementary School	0	2500	0	2500	Charles Hedgcock	0	5000	0	5000
Oro Valley					Civic Orchestra of Tucson Asso-				
Arizona Choral Society	0	2000	0	2000	ciation	0	4500	0	4500
Sahuarita					Clarice Bales	0	5000	0	5000
Anza Trail K-8 School	0	2000	0	2000	Danielle Embry	0	750	0	750
William Meek	0	0	750	750	Dina Delaney	0	0	750	750
Sells					Eric Johnsen	0	5000	0	5000
Baboquivari High School	0	2500	0	2500	F.O. Holaway Elementary School	0	2500	0	2500
Tucson					Foundation for Creative Broad-				
ami dalal	0	750	0	750	casting, Inc.	0	12000	0	12000
Ann Tracy	0	0	750	750	George Phar Legler Society	0	4500	0	4500
Arizona Board of Regents, Univer-					Homer Davis Elementary School	0	2500	0	2500
sity of Arizona	0	2500	0	2500	Invisible Theatre	0	18000	0	18000
Arizona Early Music Society	0	3000	0	3000	Joan Ashcraft	0	0	600	600
Arizona Friends of Chamber					Jordan Putt	0	0	750	750
Music	0	7500	0	7500	Juliana Desmond	0	0	750	750

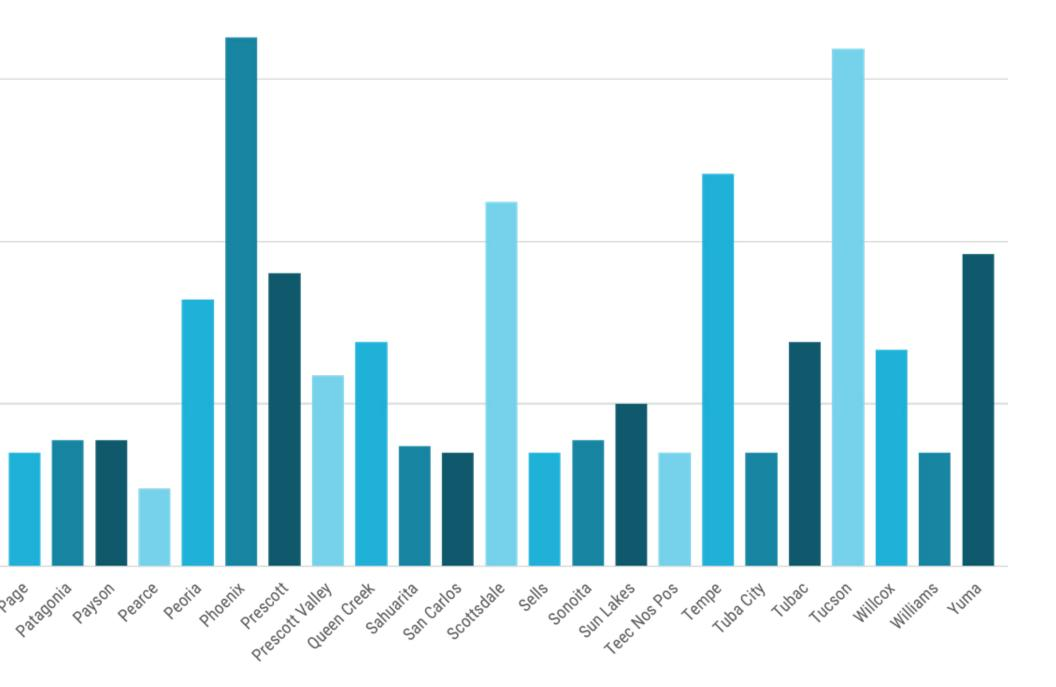
COUNTY/City/Grantee	FEDERAL	ATF	OTHER	TOTAL	COUNTY/City/Grantee	FEDERAL	ATF	OTHER	TOTAL
Julie Johnson	0	0	750	750	Southern Arizona Symphony				
Katherine Scally	0	739	0	739	Orchestra	0	7500	0	7500
La Coalición de Derechos Hu-					Southwest Folklife Alliance	0	18000	0	18000
manos	0	2500	0	2500	Startup Tucson	0	3000	0	3000
La Frontera - Tucson Internation-					The Drawing Studio	0	20000	0	20000
al Mariachi	0	3000	0	3000	The Mini Time Machine	0	28000	0	28000
Laguna Elementary School	0	2500	0	2500	The Rogue Theatre	0	12000	0	12000
Laura Maher	0	0	5000	5000	Tohono Chul	0	25000	0	25000
Literacy Connects	0	7500	0	7500	Torran Anderson	0	0	5000	5000
Live Theatre Workshop	0	12000	0	12000	True Concord Voices & Orchestra	0	12000	0	12000
Loft Cinema, Inc.	0	60000	0	60000	Tucson Arizona Boys Chorus	0	12000	0	12000
Many Mouths One Stomach	0	7500	0	7500	Tucson Children's Museum	0	60000	0	60000
Marc Pinate	0	0	750	750	Tucson Folk Festival	0	3000	0	3000
Museum of Contemporary Art					Tucson Fringe Festival	0	2000	0	2000
Tucson	0	2500	0	2500	Tucson Girls Chorus	0	12000	0	12000
Nosotros Academy	0	2500	0	2500	Tucson Guitar Society	0	3000	0	3000
Ocotillo Literary Endeavors	0	2000	0	2000	Tucson Jewish Community				
Old Pueblo Playwrights	0	2000	0	2000	Center	0	3000	0	3000
Pascua Yaqui Tribe	0	2000	0	2000	Tucson Museum of Art and His-				
POG, Inc.	0	3000	0	3000	toric Block	29810	10190	0	40000
Primavera Foundation	0	2500	0	2500	Tucson Pops Orchestra	0	5000	0	5000
Rivera Elementary School	0	2500	0	2500	Tucson Symphony Orchestra	0	60000	0	60000
Safos Dance Theatre	0	4500	0	4500	Vesey Elementary	0	2500	0	2500
Sama Alshaibi	0	0	5000	5000	VSA Arts of Arizona	0	3000	0	3000
Serge Levy	0	0	5000	5000	Walter Douglas Elementary				
Sky Islands Public High School	0	2500	0	2500	School	0	2500	0	2500
Sonoran Glass School	0	12000	0	12000	Wesley Creigh	0	0	500	500
Sons of Orpheus - The Male Cho-					Winding Road Theater Ensemble	0	3000	0	3000
rus of Tucson	0	3000	0	3000	WomanKraft	0	5000	0	5000
Southern Arizona Arts and Cultur-					ZUZI! Dance	0	5000	0	5000
al Alliance	0	22000	0	22000	Juliana Desmond	0	0	5000	5000
Southern Arizona Blues Heritage Foundation	0	3000	0	3000	PIMA TOTAL	29,810	725,679	31,350	786,839

COUNTY/City/Grantee	FEDERAL	ATF	OTHER	TOTAL
PINAL COUNTY				
Casa Grande				
AZ Creative Communities, Team:				
Casa Grande	0	22500	0	22500
Casa Grande Art Museum	0	2000	0	2000
Eloy				
Corazon De Latinos Unidos	0	3000	0	3000
Gold Canyon and Safford				
Jack Kukuk	0	0	722	722
Maricopa				
Copa Shorts Film Fest, Inc.	0	3000	0	3000
Maricopa ARTS Council (MAC)	0	3000	0	3000
PINAL TOTAL	0	33,500	722	34,222
SANTA CRUZ COUNTY				
Nogales	0	2000	0	2000
Hilltop Gallery	0	2000	0	2000
Patagonia	0	3000	0	3000
Patagonia Creative Arts Associ-				
ation	0	3000	0	3000
Sonoita	0	3000	0	3000
Santa Cruz County Fair	0	3000	0	3000
Tubac	0	12000	0	12000
Santa Cruz Valley Art Association	0	12000	0	12000
SANTA CRUZ TOTAL	0	20,000	0	20,000
YAVAPAI COUNTY				
Ash Fork				
Sarah Haas	0	750	0	750
Cottonwood				
Cottonwood Economic Develop- ment Council	0	2000	0	2000

COUNTY/City/Grantee	FEDERAL	. ATF	OTHER	TOTAL
Cottonwood City				
Verde Valley Montessori	0	2000	0	2000
Prescott				
City of Prescott - Special Needs Activity Program	0	2000	0	2000
George Phippen Memorial Foun- dation	0	12000	0	12000
Prescott Center for the Arts	0	7500	0	7500
Prescott Chamber of Commerce	0	3000	0	3000
Yavapai Symphony Association	0	7500	0	7500
Prescott Valley				
Granville Elementary School	0	2500	0	2500
Town of Prescott Valley	0	2000	0	2000
West Yavapai Guidance Clinic Foundation	0	3000	0	3000
Sedona				
Chamber Music Sedona	0	7500	0	7500
Sedona Arts Festival	0	5000	0	5000
Sedona International Film Festival & Workshop	0	22000	0	22000
Verde Valley Sinfonietta	0	7500	0	7500
YAVAPAI TOTAL	0	86,250	0	86,250
YUMA COUNTY				
Yuma				
AZ Creative Communities, Team:	2	22500	2	22500
Yuma	0	22500	0	22500
Ballet Yuma	0	7500	0	7500
City of Yuma - Yuma Art Center	0	12000	0	12000
YUMA TOTAL	0	42,000	0	42,000
STATEWIDE TOTAL	69,810	2,623,091	95,688	2,788,532

GEOGRAPHIC FUNDING DISTRIBUTION







SUMMARY OF FEDERAL GRANTS

NATIONAL ENDOWMENT FOR THE ARTS		TOTAL GRANT	RECEIVED 2017	RECEIVED 2018
State Programs				
Partnership Agreements	45.025			
17-6100-2062	State Arts Plan	\$584,600	0	\$584,600
	Arts Education	\$66,500	0	\$66,500
	Underserved Communities	\$150,500	0	\$150,500
	Poetry Out Loud	20,000	0	20,000
16-6100-2057	State Arts Plan	\$591,500	\$591,500	0
	Arts Education	\$65,700	\$65,700	0
	Underserved Communities	\$149,800	\$149,800	0
	Poetry Out Loud	\$20,000	\$20,000	0
	Other	\$6,000	\$6,000	0
TOTAL RECEIVED FEDERAL			\$833,000	\$821,600

STATE OF ARIZONA FINANCIAL REPORTS

	2017-2018 FY	EXPENSES	RECEIPTS
General Fund	Funds Appropriated		0
	Total Expended	0	
Arts Fund	Carry Forward, Prior Fiscal Year		159,848
	Federal Funds Received: National Endowment for the Arts		821,600
	Local/Other Funds		146,382
	Virginia G. Piper Foundation Creative Aging Grant		65,500
	Emily Hall Tremaine Foundation AZ ArtWorker Grant		40,000
	Flinn Foundation Data Arts Grant		10,000
	APS Grant for AZ ArtWorker		5,000
	Arizona Community Founation AZ Creative Communities Institute Grant		25,000
	Total Receipts		1,273,330
	Personal Services	508,630	
	Employee Related Expenses	236,138	
	Professional/Outside Services	44,837	
	Travel In-State	949	
	Travel Out-of-State	327	
	Food	2,600	
	Aid to Organizations	292,956	
	Operating	12,397	
	Capital Equipment		
	Non-Capital Equipment	24,000	
	Debit Services	4	
	Transfer Out	0	
	Total Expended	1,122,834	
	Carry Forward to 2019	150,496	
	Total Fund Expenditures	1,273,330	

	2017-2018 FY	EXPENSES	RECEIPTS			
Arts Trust Fund	Carry Forward, Prior Fiscal Year		282,121			
	FY2018 Revenue		1,321,785			
	Budget Stabilization Fund		1,500,000			
	Transfer Out		0			
	Total Receipts		3,103,906			
	Personal Services	0				
	Employee Related Expenses	0				
	Professional/Outside Services	53,363				
	Travel In-State	4,847				
	Travel Out-of-State	11,169				
	Food	5,058				
	Aid to Organizations	2,479,447				
	Operating	172,654				
	Capital Equipment	0				
	Non-Capital Equipment	4,816				
	Debit Services	54				
	Transfer Out	49,900				
	Total Expended	2,781,308				
	Carry Forward to 2018	322,598				
	Total Fund Expenditures	3,103,906				
Arts Endowment	Carry Forward, Prior Fiscal Year		0			
Interest	2017 Revenue		0			
	Total Receipts		0			
	Aid to Organizations	0				
	Total Expended	0				
	Carry Forward to 2018	0				
	GRAND TOTAL ALL FUNDS	4,377,236	4,377,236			

FUNDING SUMMARY, 1967 - 2018

Fiscal Year	Federal Basic State Grant	Additional Federal Grants	State Community Service Grants	Arts Trust Fund	State Operating Funds	Endowment	Total Local/ Other	Federal and State
1966-67	12,053	25,000						37,053
1967-68	39,383							39,383
1968-69	30,909							30,909
1969-70	36,363				23,561			59,924
1970-71	75,377	7,500			24,593			101,470
1971-72	101,320	55,800			27,805			184,925
1972-73	127,250	58,157			51,469			236,876
1973-74	150,000	65,183			68,700			283,883
1974-75	200,000	126,360			82,500			408,860
1975-76	205,000	157,844			86,700			449,544
1976-77	205,000	190,218			98,400			493,618
1977-78	215,000	258,482	41,000		130,300			644,782
1978-79	266,900	496,767	60,000		159,600			983,267
1979-80	275,000	413,953	60,000		173,200			922,153
1980-81	275,000	270,906	60,000		203,600			809,506
1981-82	309,625	135,200	150,000		283,500			878,725
1982-83	282,700	129,910	125,000		294,100			831,710
1983-84	295,500	143,755	120,000		306,000			865,255
1984-85	363,800	140,400	280,900		335,704			1,120,804
1985-86	363,800	145,500	632,300		378,057			1,519,657
1986-87	355,300	145,600	732,300		408,100			1,641,300
1987-88	371,000	140,200	883,400		435,824			1,830,424
1988-89	376,000	159,800	1,063,400		490,600			2,089,800
1989-90	380,000	168,442	1,102,500	705,250	467,900		171,216	2,995,308
1990-91	357,642	218,793	1,021,000	968,300	491,500		166,881	3,224,116
1991-92	476,000	217,600	859,100	971,102	486,800		112,649	3,123,251
1992-93	470,000	470,898	836,100	970,000	469,200		122,000	3,338,198
1993-94	497,000	466,800	775,000	1,068,900	483,600		222,900	3,514,200
1994-95	483,000	358,600	975,000	1,078,700	517,600		165,200	3,578,100
1995-96	470,000	378,137	975,000	1,078,700	536,000		192,500	3,630,337

Fiscal Year	Federal Basic State Grant	Additional Federal Grants	State Community Service Grants	Arts Trust Fund	State Operating Funds	Endowment	Total Local/Other	Federal and State
1996-97	332,000	295,700	975,000	1,512,400	551,100		78,700	3,255,100
1997-98	488,000	85,000	1,375,000	1,200,000	575,200		47,000	3,770,200
1998-99	*567,400	37,176	1,775,000	1,199,700	585,371	88,599	192,264	4,445,507
1999-00	*566,575	30,927	1,775,000	1,299,435	590,900	227,796	309,456	4,800,089
2000-01	*523,615	45,347	1,775,000	1,360,965	601,100	387,751	630,808	5,324,586
2001-02	*575,418	32,300	1,774,600	1,465,395	598,500	304,617	164,783	4,915,613
2002-03	**665,500	5,700	1,542,700	1,453,335	530,600	178,919	429,515	4,806,269
2003-04	**666,600	0	1,263,349	1,589,490	537,751	244,016	625,299	4,926,505
2004-05	**689,962	0	1,263,100	1,609,365	555,100	272,208	520,165	4,909,900
2005-06	**663,730	17,705	1,266,884	1,623,324	580,816	314,350	368,716	4,867,655
2006-07	**643,155	39,800	1,263,100	1,719,314	625,000	541,772	466,742	5,298,883
2007-08	**708,400	87,000	1,363,100	1,760,010	667,600	1,000,134	68,524	5,654,769
2008-09	**806,900	0	860,800	1,343,775	359,421	396,875	129,889	3,897,660
2009-10	*863,400	273,200	287,700	1,431,060	537,800	141,133	85,996	3,620,289
2010-11	*938,600	0	72,600	1,593,105	607,500	4,130	45,568	3,261,503
2011-12	*858,300	0	150,326	1,397,220	0	0	0	2,405,846
2012-13	*807,200	0	86,704	1,479,270	0	0	0	2,373,174
2013-14	*756,000	0	1,080,800	1,453,605	0	0	5,000	3,295,405
2014-15	*791,300	0	1,135,581	1,441,640	0	0	5,000	3,695,031
2015-16	*797,900	0	238,816	1,416,780	0	0	2,500	2,455,996
2016-17	833,000	0	1,500,000	1,374,930	0	0	353,301	4,061,231
2017-18	821,600	0	1,500,000	1,321,785	0	0	733,851	4,377,236

^{*} Includes Basic State Grant, Arts Education, Underserved. **Includes Basic State Grant, Arts Education, Underserved, Challenge America.

PHOTO CREDITS

Front cover (clockwise from top left)

Visitors at Mesa Arts Center's annual Dia de los Muertos event. Photo by Slavin Gujic, courtesy of Mesa Arts Center.

Adult Physically Integrated Dance Company JCC Performance. Photo courtesy of Arts for All. Inc.

Young guests enjoy an exhibit at the Musical Instrument Museum. Photo courtesy of the Musical Instrument Museum.

Residents of Douglas celebrate the completion of a new community mural. Photo by German Padilla, courtesy of Border Arts Corridor.

Aerialists perfomt at TILT 2018 in Flagstaff. Photo by Jake Bacon, courtesy Dark Sky Aerial.

Ballet Folklorico del Sol at Fiesta Patrias in Eloy. Photo courtesy of Corazon de Latinos Unidos.

Inside front cover Fantastic Planet installation at Mesa Arts Center, May 2018. Photo by Slaven Gujic,

courtesy of Mesa Arts Center.

Page 6 Members of Team: Yuma participate in the first of four AZ Creative Communities Institute

convenings.

Page 7 (top to bottom)

A community conversation about arts education in Yuma schools drew dozens of commu-

nity members

Master teaching artist Jorge Merced addresses participants in a creative aging workshop

in Phoenix.

Metro-Phoenix arts leaders convene in Phoenix to learn about Creative Youth Develop-

ment.

Page 9 High school students from across the state compete in the 2018 Arizona Poetry Out Loud

State Finals.

Page 11 A graduate of the Arts Commission's AZ Creative Aging Teaching Artist Institute teaches

a movement class for older adults at Mesa Arts Center.

Page 13 (main image) Residents of Douglas paint a community mural. Photo by German Padilla. Courtesy of

Border Arts Corridor.

Page 13 (right column, top to bottom) Young folklorico dancers perform during a binational, cross-border community event in

Douglas.

Tucson playwright Milta Ortiz leads a creative writing workshop in Phoenix.

Phoenix writer Ofelia Montelongo hosts an evening of readings by participants in her

creative writing workshops.

Page 15 Aerialists perfomt at TILT 2018 in Flagstaff. Photo by Jake Bacon, courtesy of Dark Sky

Aerial.

Page 16 (left)

The Loft Cinema presents an outdoor screening of the Three Amigos at Old Tucson, where

the film was shot. Photo by JesseJ. Media, courtesy of The Loft Cinema.

Page 16 (right column, top to bottom) Young guests enjoy an exhibit at the Musical Instrument Museum. Photo courtesy of the

Musical Instrument Museum.

Dancers perform during the African Festival in Phoenix. Photo courtesy of African Associ-

ation of Arizona (AFASA).

Native American flutist R. Carlos Nakai performs with the Verde Valley Sinfonietta. Photo

by Sai Chang, courtesy of Verde Valley Sinfonietta.

Page 17 (left column, top to bottom)

Young phoenicians participate in a drumming lesson. Photo courtesy of United Sound, Inc.

Cascada de Flores Children's Outreach at 2018 WAMM Summer Festiva. Photo courtesy of Willcox Historic Theater Preservation.

Master teachers learn from one another during a master class in Tucson. Photo courtesy of The Drawing Studio.

Page 17 (right block, clockwise)

Young participants in Picture This!, an educational program hosted by Tucson Museum of Art and Historic Block. Photo courtesy of Tucson Museum of Art and Historic Block.

Docents participate in an arts learning activity. Photo by Aminda Villa, courtesy of City of Tempe Cultural Services.

The proud winner of a Kid's Art contest at the Hilltop Gallery in Nogales. Photo by Veronica Kraushaar, courtesy of Hilltop Gallery & Arts Education Center.

Page 18 (clockwise from top-right)

"Ma Lam Tabki" (Arabic for: Unless Weeping), 2014. From the project "Silsila" by Tucson artist Sama Alshaibi.

Detail from "Firs" by William Ambrose of Flagstaff.

"Dispel the Myth of the Sea Monster" by metal artist Melanie Channon.

Tucson photographer Charles "Chip" Hedgcock. Photo by Tom Kirkendall.

Photo from "Toil and Tempest," a dance piece by Delisa Myles of Prescott.

Angelina Ramirez, a Flamenco dancer based in Phoenix.

Author Chandler literary artist María Isabel Álvarez. Photo by Ernesto L. Abeytia.

Mesa-based sculptural artist Christine Cassano prepares a new piece for transport. Photo by Florence Darling.

Page 19 (top to bottom)

Participants in Childsplay Academy. Photo by Act Naturally Photography, courtesy of Childsplay, Inc.

Participants in an arts learning activity. Photo courtesy Arts Integration Solutions.

Students at Morgan Maxwell School in Tucson learn mathmatic principles through taiko drumming. Photo by Jes Ruvalcaba, courtesy of Tucson Unified School District.

Page 32 (clockwise from top left)

Chindoya performers at 2018 Arizona Matsuri festival in Phoenix. Photo by Kelly Moeur, courtesy Arizona Matsuri.

Participant in a youth theater program at Valley of the Moon in Tucson. Photo by Missa Cherie, courtesy Valley of the Moon.

Ceramics artist Angelina Aisupuro demonstrates her technique at ARTbeat 11 in Yuma. Photo by Ana Lazo-Padilla, courtesy Yuma Art Center.

Tucson youth participate in a community mural project. Phot courtesy of Arts for All, Inc.

Lillie Richardson and Katie McFadzen in Black Theatre Troupe's production of RAHSEEDA SPEAKING. Photo by Laura Durant, courtesy of Black Theatre Troupe.

La Santa Cecilia at Chandler Center for the Arts. Photo courtesy of Chandler Center for the Arts.

A dramatic moment from The Tempest at Coconino Center for the Arts. Photo courtesy of Flagstaff Shakespeare Festival.

2018 Tucson Meet Yourself folklife festival. Photo by Steven Meckler, courtesy of Southwest Folklife Alliance.

Oracle Piano Quartet in performance. Photo courtesy of Oracle Piano Society.



417 West Roosevelt Street Phoenix, AZ 85003-1326 (602) 771-6501 (602) 256-0282 fax info@azarts.gov www.azarts.gov





= arts.gov

To request this or any other agency publication in an alternative format, contact the Arizona Commission on the Arts at (602) 771-6501 or info@azarts.gov.

